

# 2021 State of Computer Science Education

Nationally, just 51% of high schools offer computer science, up from 35% in 2018. This represents tremendous progress by teachers, school leaders, policymakers, and other advocates. But given the significance of computing in today's society, it is not enough for half of schools to lack even a single course. New data reveals disparities in who has access to and who participates in computer science education.

Over the past year, U.S. students, teachers, and families faced unprecedented challenges, making it more important than ever that computer science becomes a sustained part of the education system. Computer science supports the development of problem solving, creativity, metacognition, spatial skills, reasoning skills, and improvements in reading, writing, mathematics, and science test scores. Increasingly, computer science is recognized as a core literacy for students.

Students who attend rural schools, urban schools, or schools with higher percentages of economically disadvantaged students are less likely to have access to computer science.

States are working to broaden access and participation in computer science with policies to make computer science a fundamental part of the K-12 education system.

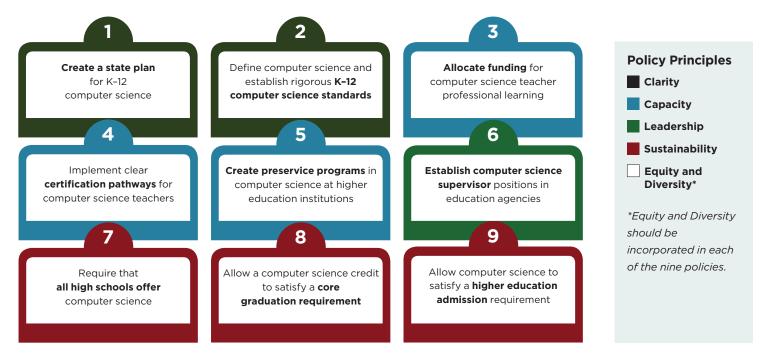
States that adopt **more of the nine policies** shown below have a greater percentage of high schools offering computer science.

Female students make up 49% of the elementary students enrolled in computer science, 44% of the middle school students, and only 31% of high school students.

Although 78% of U.S. high school students attend a school that offers foundational computer science, **only 4.7% of students are enrolled in a course**.

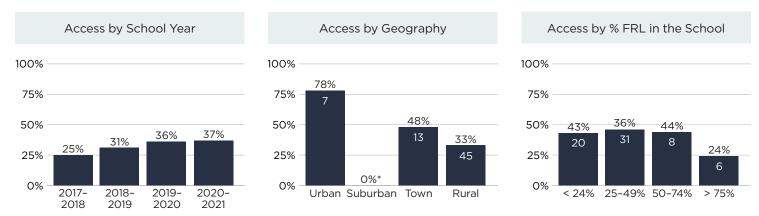
Pursuing policies that expand access to K-12 computer science provides policymakers a rare opportunity to address equity, workforce, and education issues on a bipartisan basis.

### **Nine Policies to Make Computer Science Fundamental**




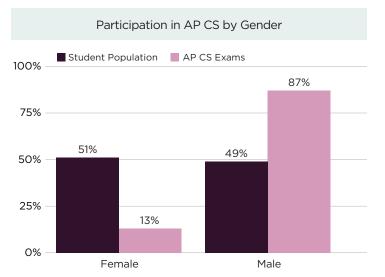


#### **Percentage of Public High Schools Offering Foundational Computer Science**



#### Participation in AP Computer Science by Demographic





65% of MT high school students attend a school that offers computer science, but only 3.4% of students are enrolled in a foundational computer science course. Of 38 total AP CS exams taken in Montana last year, 13% were female.

No Native American or Hawaiian/Pacific Islander students, only six Hispanic/Latino/Latina/Latinx students, and only one Black/African American

student took an AP CS exam.

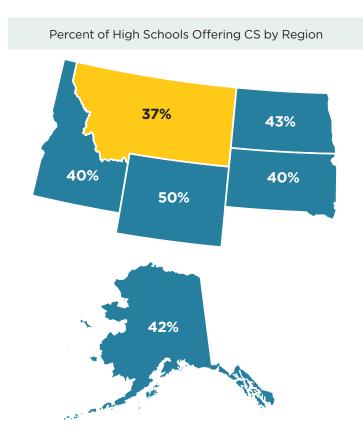
\*Only one school is located in a suburban geographic area and it does not offer CS. Access data provided primarily by the Office of Public Instruction, based on 174 schools with high school grades. Numbers inside the bars represent the total number of public high schools offering computer science in that category. Course enrollment data for all foundational computer science courses is not available from Montana.



State policy should provide clarity, school and state capacity, leadership, sustainability of computer science initiatives, and promote access to and equity within rigorous and engaging computer science courses.

## **Regional Comparison of Computer Science Education Policy Adoption**

| POLICY                 | MT       | AK       | ID       | ND       | SD       | WY       |
|------------------------|----------|----------|----------|----------|----------|----------|
| State CS Plan          |          |          | <b>✓</b> |          |          | <b>✓</b> |
| K-12 CS Standards      | <b>✓</b> | <b>✓</b> | <b>✓</b> | <b>✓</b> |          | <b>✓</b> |
| Funding for Teacher PD | \$32K    |          | \$8M     |          |          |          |
| Teacher Certification  | <b>✓</b> |          | <b>✓</b> | <b>✓</b> | <b>✓</b> | <b>✓</b> |
| Preservice Programs    | <b>✓</b> |          | <b>✓</b> |          |          |          |
| State CS Supervisor    |          |          | <b>✓</b> |          |          | <b>✓</b> |
| All High Schools Offer |          |          | <b>✓</b> |          |          | <b>✓</b> |
| Graduation Credit      | <b>✓</b> | <b>✓</b> | <b>✓</b> | <b>✓</b> | <b>~</b> | <b>✓</b> |
| Higher Ed Admission    |          |          | <b>✓</b> |          |          | <b>✓</b> |



Montana has averaged

1,502
open computing jobs each month

These open jobs have an average salary of \$68,188

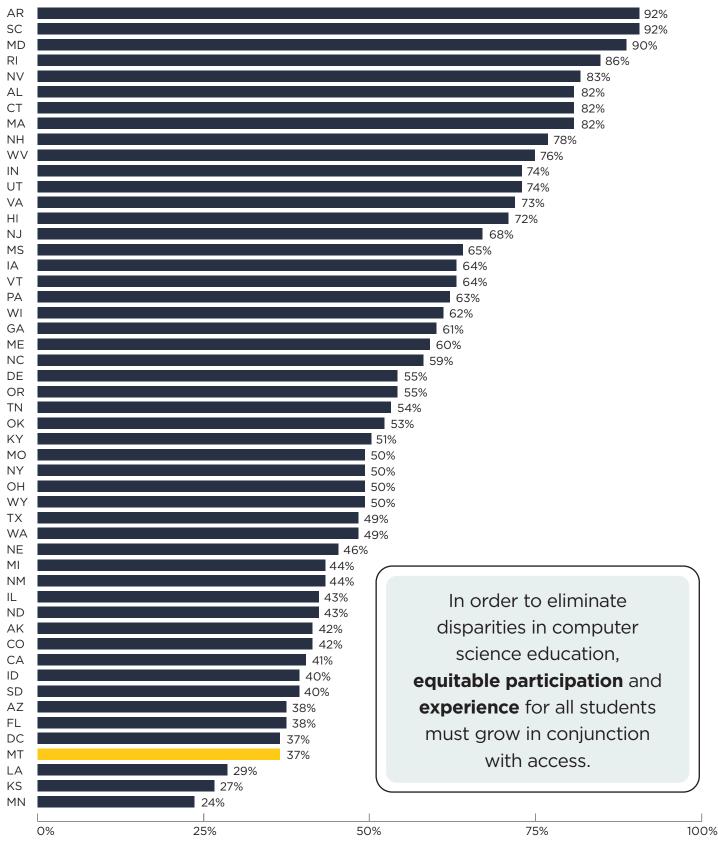
Yet there were only **125** 

graduates in computer science in 2018

Did you know... 65% of MT high school students attend a school that offers computer science, but only 3.4% of students are enrolled in a foundational computer science course.



# High Schools Offering Computer Science by State



For more details on policy, access, and participation, see the full 2021 State of Computer Science Education report at advocacy.code.org/stateofcs





